# Tacticity dependence of reactivity of stereoregular poly(methyl methacrylate) macromonomers having a methacryloyl function in radical polymerization

Osamu Nakagawa\*, Tatsuki Kitayama (Ø), and Koichi Hatada<sup>†</sup>

Department of Chemistry, Graduate School of Engineering Science, Osaka University, Toyonaka, Osaka, 560-8531, Japan <sup>†</sup> Department of Applied Physics and Chemistry, Fukui University of Technology, Gakuen, Fukui 910-8505, Japan Fax: +81-6-6850-6232

Received: 14 May 2002 / Accepted: 3 June 2002

# Summary

Radical polymerizations of highly isotactic (*it*-) and highly syndiotactic (*st*-) poly(methyl methacrylate) (PMMA) macromonomers having a methacryloyl function were studied in benzene- $d_6$  at 60°C with 2,2'-azobisisobutyronitrile (AIBN). Rate of polymerization ( $R_p$ ) was determined from the consumption of the macromonomer by means of <sup>1</sup>H NMR spectroscopy. The  $R_p$  of the *it*-PMMA macromonomer was larger than that of the *st*-PMMA macromonomer. Concentrations of propagating radicals, [M·], were estimated for the polymerization with di-*t*-butyl peroxide in benzene under irradiation of light at 30°C. The value of [M·] for the polymerization of the *st*-PMMA macromonomer. The results indicated that rate constant of propagation ( $k_p$ ) for the *it*-PMMA macromonomer was larger than that for the *st*-PMMA macromonomer.

## Introduction

Since Milkovich reported the idea of macromonomer [1,2], many papers have been published on the syntheses and uses of macromonomers [3–20]. Radical polymerization of macromonomer is one of the most extensively studied areas. Even though a macromonomer is considered to be vinyl monomer having a large substituent, the  $R_p$  in radical polymerization is comparable to those of the corresponding low-molecular-weight monomers [3–6].

We have studied tacticity dependence of reactivity of stereoregular PMMA macromonomers having a styrene-type function (Eq. 1) in radical polymerization [11–13]. The *it*-PMMA macromonomer showed larger reactivity than the *st*-PMMA macromonomer in homopolymerization as well as in copolymerization with styrene, which was ascribed to the higher segmental mobility of *it*-PMMA than that of *st*-PMMA [21]. The similar phenomenon was observed in Ziegler polymerization [13]. We also reported that the stereoregularity of PMMA macromonomer having a

<sup>\*</sup> Present Address : PRESTO, Japan Science and Technology Corporation, Graduate School of Material Science, Nara Institute of Science and Technology, Ikoma, Nara 630-0101, Japan

methacryloyl function (Eq. 2) affected its reactivity in anionic homopolymerization [14] and anionic copolymerization with methyl methacrylate [15,16], that is, the *it*-PMMA macromonomer showed larger reactivity than the *st*-PMMA macromonomer. All the results suggest that *it*-PMMA macromonomers have larger reactivity than the corresponding *st*-PMMA macromonomers irrespective of polymerizable function and polymerization mechanism.

$$CH_{3} - CH_{3} - CH_{2} - CH_{3} - CH_{2} - CH_{3} - CH_{2} - C$$

In this work, radical polymerizations of *it*- and *st*-PMMA macromonomers having a methacryloyl function (Eq. 2) were studied in order to confirm the tacticity dependence of PMMA macromonomers in their reactivity.

### **Experimental**

#### Materials

Stereoregular PMMA macromonomers having a methacryloyl function (Eq. 2) were prepared according to the procedures described in the previous papers [15,16]. The characteristics of the *it*- and *st*-PMMA macromonomers used are shown in Table 1.

Benzene was purified in the usual manner and dried over sodium. Benzene- $d_6$  was obtained commercially and used as received. AIBN was purified by recrystallization from ethanol. Di-*t*-butyl peroxide and 4-hydroxy-2,2,6,6-tetramethylpiperidin-1-oxyl (Tempol) were obtained commercially and used without further purification.

## Polymerization

The macromonomer was dissolved in benzene or benzene- $d_6$  containing an initiator. The solution was placed in an NMR or ESR sample tube (5mm o.d.) under nitrogen and degassed by freeze-thawing method and the tube was sealed off under nitrogen. The polymerization was carried out in the NMR probe or ESR cavity, the temperatures in which were set at the polymerization temperatures. Some of the polymerizations were carried out in the ESR cavity under irradiation of light from a 500W ultra-high-pressure mercury lamp (USHIO USH500D).

## Measurements

<sup>1</sup>H NMR spectra were recorded on a JNM GX500 NMR spectrometer (JEOL) at 500 MHz. ESR spectra were recorded on a JES-RE2X ESR spectrometer (JEOL) with 100 KHz modulators (frequency 9.40 GHz).

| Tacticity of PMMA<br>Macromonomer | Triad Tacticity (%) <sup>b</sup> |    |    | $\overline{M}_{n}^{b}$ (DP <sup>c</sup> ) |                       | Functionality | $R_{\rm p} \times 10^7$ |
|-----------------------------------|----------------------------------|----|----|---|-----------------------|---------------|-------------------------|
|                                   | mm                               | mr | rr | <sup>M</sup> n <sup>0</sup>               | $M_n^{o}(DP^{\circ})$ | b             | mol/l∙s                 |
| Isotactic                         | 96                               | 3  | 1  | 3010                                      | (28.2)                | 0.84          | 5.11                    |
| Syndiotactic                      | 1                                | 8  | 91 | 3050                                      | (28.7)                | 0.83          | 3.75                    |

Table 1.Characteristics and rate of propagation  $(R_p)^a$  of stereoregular PMMAmacromonomers having a methacryloyl function (Eq. 2)

<sup>a</sup> For the polymerization with AIBN in benzene- $d_6$  at 60°C; [M]<sub>0</sub>=0.05 mol/l, [M]<sub>0</sub>/[I]<sub>0</sub>=5. <sup>b</sup> Determined by <sup>1</sup>H NMR. <sup>c</sup> Degree of polymerization.

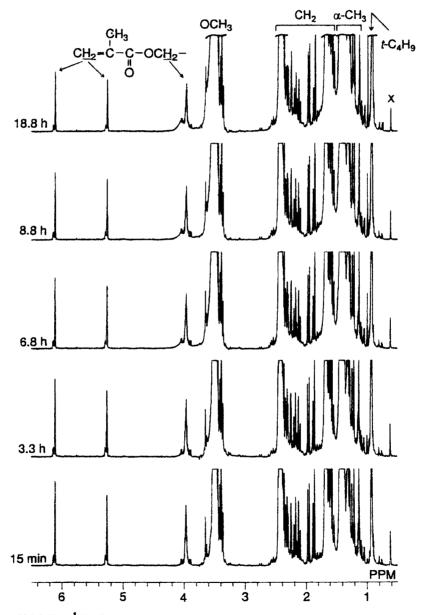


Figure 1. 500 MHz <sup>1</sup>H NMR spectra of polymerization mixture of *it*-PMMA macromonomer with AIBN in benzene- $d_6$  at 60°C. [M]<sub>0</sub>=0.05 mol/l, [M]<sub>0</sub>/[I]<sub>0</sub>=5. X: Signal due to an impurity

Polymerizations of the *it*- and *st*-PMMA macromonomers were carried out with AIBN in benzene- $d_6$  at 60°C in NMR sample tubes and followed by <sup>1</sup>H NMR spectroscopy for 24h. Figure 1 shows the spectral change for the polymerization mixture of the *it*-PMMA macromonomer, as an example. As the polymerization proceeded the peak intensity of the vinylidene proton signals at 5.3 and 6.1 ppm decreased and the signals of methoxy (3.5 ppm) and  $t-C_4H_9$ - groups (0.94 ppm) became broader. The concentrations of the macromonomer [M] in the reaction mixture at different polymerization times were determined by measuring the intensities of vinylidene proton signals and that of  $t-C_4H_{9}$ - proton signal and are plotted against the time in Figure 2. The plots indicate clearly the larger reactivity of the *it*-PMMA macromonomer than the *st*-PMMA macromonomer. From the slopes of tangents to the curves at the time of zero, the  $R_p$  values for the polymerization of the *it*- and *st*-PMMA macromonomers were determined and are shown in Table 1. The  $R_p$  value for the polymerization of the *it*-PMMA macromonomer is 1.36 times larger than that for the polymerization of the st-PMMA macromonomer. This result is consistent with those of PMMA macromonomers having a styrene-type function (Eq. 1) [11–13].

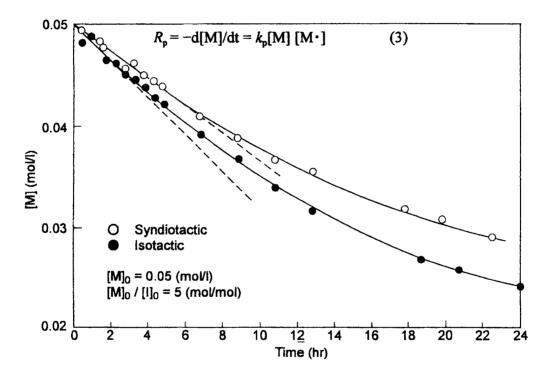


Figure 2. Effect of tacticity on the polymerization rate of PMMA macromonomer with AIBN in benzene-d<sub>6</sub> at 60°C.

 $R_p$  is expressed as Eq. 3 and  $k_p$  can be determined when concentration of propagating radicals [M·] is known.

$$R_{p} = -d[M]/dt = k_{p}[M] [M \cdot]$$
(3)

The  $[M \cdot]$  values could be obtained by ESR spectroscopy and the  $k_p$  values were determined for radical polymerization of polystyrene macromonomers with a methacryloyl function and with a styrene-type function [10], of poly(ethylene oxide) macromonomers with a styrene-type function [17], and of PMMA macromonomers having a styrene-type function [12,13].

Polymerizations of the *it*- and *st*-PMMA macromonomers having a methacryloyl function were carried out with AIBN in benzene- $d_6$  at 60°C in ESR sample tubes. The signal of the propagating radicals observed was too weak to determine accurately the  $[M \cdot ]$  value. However, comparison of the two ESR signals due to the propagating radicals of the *it*- and *st*-PMMA macromonomers clearly indicates that the  $[M \cdot ]$  value for the latter radicals is larger or at least no less than that for the former ones, that is, the  $k_p$  value for the *it*-PMMA macromonomer is larger than that for the *st*-PMMA macromonomer.

In order to obtain intense and clear ESR signals for the propagating radicals, photo-irradiated polymerizations of the *it*- and *st*-PMMA macromonomers were carried out at 30°C. Figure 3 illustrates the ESR spectra of the propagating radicals of the PMMA macromonomers. The spectra showed nine-line pattern which consists of five strong signals and four weak peaks between two neighboring strong signals. These are ascribable to propagating radicals of methacrylate monomers [22]. The [M·] value for the *st*-PMMA macromonomer was found to be  $2.0 \times 10^{-6}$  l/mol·s using Tempol of known amount ( $4.69 \times 10^{-6}$  mol/l) in benzene solution of *st*-PMMA and 1.25 times larger than that for the *it*-PMMA macromonomer is larger than that for the *st*-PMMA macromonomer is a support for the larger  $k_p$  value of the *it*-PMMA macromonomer is a support for the larger  $k_p$  value of the *it*-PMMA macromonomer.

An attempt to follow the decay of radical concentration after turning off the light was not successful due to very rapid decay and thus the accurate determination of rate constant of termination was difficult.

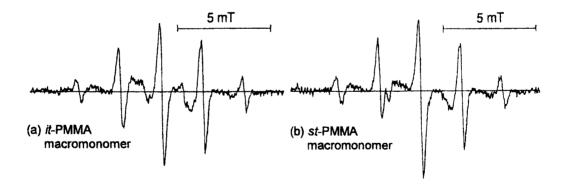


Figure 3. ESR spectra observed for the polymerizations of (a) *it*- and (b) *st*-PMMA macromonomers with di-*t*-butyl peroxide in benzene at 30°C under irradiation by ultra-high-pressure mercury lamp. (9.40 GHz, modulator frequency; 100KHz).  $[M]_0=0.05 \text{ mol/l}, [M]_0=10$ .

In conclusion, the  $R_p$  and  $k_p$  values for the polymerization of *it*-PMMA

macromonomer having a methacryloyl function is larger than those for the polymerization of the corresponding *st*-PMMA macromonomer. The present results, together with the previous ones [11–16], confirm that the reactivity of *it*-PMMA macromonomer is larger than that of *st*-PMMA macromonomer irrespective of polymerizable function and polymerization mechanism.

Acknowledgements. The authors thank Professor Mikiharu Kamachi of Fukui University of Technology for his useful suggestion for preparing this manuscript, Dr. Atsushi Kajiwara of Nara University of Education for his help in measuring the ESR spectra, and Mrs. Fumiko Yano of Osaka University for her clerical assistance in the preparation of this manuscript.

## References

- 1. Milkovich R, Chiang MT (1974) US Patent 3786116
- 2. Milkovich R (1980) Polym Prepr, Polym Chem Div, Am Chem Soc 21:40
- 3. Yamashita Y (1981) J Appl Polym Sci: Appl Polym Symp 36:193
- 4. Rempp PF, Franta E (1984) Adv Polym Sci 58:1
- 5. Asami R, Takaki M (1985) Makromol Chem, Rapid Commun 12:163
- 6. Rempp P, Lutz P, Masson P, Franta E (1985) Makromol Chem, Suppl 13:471
- 7. Kennedy JP, Hiza M (1983) J Polym Sci, Polym Chem Ed 21:1033
- 8. Muehlbach K, Percec V (1987) J Polym Sci, Polym Chem Ed 25:2605
- 9. Tsukahara Y, Mizuno K, Segawa A, Yamashita Y (1989) Macromolecules 22:1546
- 10. Tsukahara Y, Tsutsumi K, Yamashita Y, Shimada S (1990) Macromolecules 23:5201
- 11. Hatada K, Kitayama T, Ute K, Masuda E, Shinozaki T, Yamamoto M (1989) Polym Bull 21:165
- 12. Masuda E, Kishiro S, Kitayama T, Hatada K (1991) Polym J 23:847
- 13. Hatada K, Kitayama T (1994) Stereoregular macromonomers with respect to main chain and/or side chain. In: Mishra MK (ed) Macromolecular Design: Concept and Practice (Macromonomers, Macroinitiators, Macroiniferters, Macroinimers, Macroiniters, and Macroinifers) Polymer Frontiers International, Inc. New York (pp 85-127)
- 14. Kitayama T, Nakagawa O, Hatada K (1996) Polym J 28:150
- 15. Kitayama T, Nakagawa O, Kishiro S, Nishiura T, Hatada K (1993) Polym J 25:707
- 16. Kitayama T, Nakagawa O, Hatada K (1995) Polym J 27:1180
- 17. Nomura E, Ito K, Kajiwara A, Kamachi M (1997) Macromolecules 30:2811
- 18. Lu J, Kamigaito M, Sawamoto M, Higashimura T, Deng YX (1997) J Polym Sci, Part A:Polym Chem 35:1423.
- 19. Hayashi M, Nakahama S, Hirao A (1999) Macromolecules 32:1325
- 20. Shimano Y, Sato K, Kobayashi S (1999) Polym J 31:219
- 21. Hatada K, Kitayama T, Okamoto Y, Ohta K, Umemura Y, Yuki H (1978) Makromol Chem 179:485.
- 22. Kamachi M (1987) Adv Polym Sci 82:207